RoHS Compliant

USB Flash Drive

AH322 Product Specifications

March 23, 2017

Version 2.5





Apacer Technology Inc.

1F, No.32, Zhongcheng Rd., Tucheng Dist., New Taipei City, Taiwan, R.O.C Tel: +886-2-2267-8000 Fax: +886-2-2267-2261 www.apacer.com

USB Handy Flash Drive APHAXXXXX23XG-XXX



FEATURES:

USB2.0 High-Speed and USB1.1 Full-Speed
 Compatible Interface

Capacity

- For SLC: 256, 512 MB 1, 2, 4, 8, 16, 32 GB

- For MLC: 4, 8, 16, 32, 64 GB

NAND Flash Type: MLC & SLC

Performance*

Sustained read: up to 34 MB/sSustained write: up to 22 MB/s

Flash Management

 Implements advanced wear-leveling algorithms to substantially increase longevity of flash media

 BCH (24 bit) Error Detection Code/Error Correction Code (EDC/ECC)

S.M.A.R.T.

MTBF

SLC: 2,000,000 hoursMLC: 2,000,000 hours

Temperature Range

Operating:

Standard: 0°C to 70°C Extended: -40°C to 85°C Storage: -40°C to 100°C

Power Consumption

Active mode: 185 mA
Idle mode: 65 mA
Operating voltage: 5V

Support Non-Removable Setting

LED Indicators for Drive Behavior

OS Support

Windows: WinXP/7 or later

Mac: 10.2.8 or later

Linux: 2.4.10 or later

• **Dimensions:** 52.18 x 18.00 x 8.50, unit: mm

• **EMC**: CE, FCC

• RoHS Compliant

^{*}Varies from capacities. The results for performance and power consumption addressed here are typical and may vary in real world platforms.

USB Handy Flash Drive APHAxxxXX23XG-XXX



Table of Contents

1. General Description	
1.1 Functional Block 1.2 Error Correction Code (ECC) 1.3 Wear-Leveling 1.4 S.M.A.R.T.	3 3
2. General Specifications	4
2.1 General Specifications	4
3. Electrical Specifications	5
4. Physical Dimensions	6
5. Product Ordering Information	7
5.1 Product Code Designations	8
5.2.2 AH322 (MLC)	



1. General Description

Apacer's USB FLASH Drive (UFD) is a high performance flash disk drive designed offering portable storage solutions. UFDs can be plugged into a standard USB 2.0 connector commonly found in desktops, portable computers and even enterprise PC systems. Apacer's UFDs have an efficient built-in microcontroller and file management firmware that ensures ideal performance, functionality and reliability. This product is well suited for portable flash storage applications while operating at minimal power consumption.

1.1 Functional Block

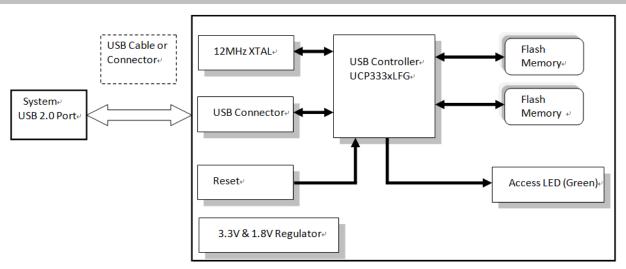


Figure 1-1 Functional Block Diagram

1.2 Error Correction Code (ECC)

Apacer's USB FLASH Drive (UFD) uses BCH Error Detection Code (EDC) and Error Correction Code (ECC) algorithms which correct up to 24 random single-bit errors for each 1024-byte block of data.

1.3 Wear-Leveling

Flash memory can be erased a limited number of times. In a typical application, and especially if a file system is used, specific pages are constantly updated (e.g., the page that contains the FAT, registry, etc.). Without any special handling, these pages would wear out more rapidly than other pages, reducing the lifetime of the entire flash. To overcome this inherent deficiency, Apacer's USB FLASH Drive (UFD) uses wear-leveling algorithm. This wear-leveling algorithm ensures that consecutive writes of a specific sector are not written physically to the same page in the flash. This distributes flash media usage evenly across all pages, thereby maximizing flash lifetime. The wear-leveling mechanism provides write/erase cycles for reliable data storage over an extended period.

1.4 S.M.A.R.T.

S.M.A.R.T. is an abbreviation for Self-Monitoring, Analysis and Reporting Technology, a self-monitoring system that provides indicators of drive health as well as potential disk problems. It serves as a warning for users from unscheduled downtime by monitoring and displaying critical drive information. Ideally, this should allow taking proactive actions to prevent drive failure and make use of S.M.A.R.T. information for future product development reference.



2. General Specifications

2.1 General Specifications

Table 2-1 General Specifications

Item	Description	
Interface	High-speed USB2.0 compliant; backward compatible with USB 1.1	
Performance*	SLC: up to 34 MB/s (read); 22 MB/s (write) MLC: up to 33 MB/s (read); 16 MB/s (write)	
Temperature	0°C to 70°C (Standard); -40°C to 85°C (Extended)	
EMC	FCC, CE	
MTBF	2,000,000 hours (SLC); 2,000,000 (MLC)	
Shock	Operation: 50G, 11ms Non-operation: 1,500G, 0.5ms	
Vibration	Operation: 7.69 Grms, 20~2000 Hz/random (complies with MIL-STD-810G) Non-operation: 15 G, 10~2000 Hz/sine	

Note: Results may vary from flash configurations or host system settings.

2.2 Performance Specifications - SLC

Table 2-2 Performance Specifications (SLC)

Performance Capacity	256 MB	512 MB	1 GB	2 GB	4 GB	8 GB	16 GB	32 GB
Sustained Read (MB/s)	31	31	32	34	28	32	34	31
Sustained Write (MB/s)	10	15	19	19	21	15	22	21

Note: Results may vary depending on flash configurations or host system settings.

2.3 Performance Specifications – MLC

Table 2-3 Performance Specifications (MLC)

Capacity Performance	4 GB	8 GB	16 GB	32 GB	64 GB
Sustained Read (MB/s)	32	32	33	33	29
Sustained Write (MB/s)	10	10	14	16	10

Note: Results may vary depending on flash configurations or host system settings.

USB Handy Flash Drive APHAXXXXX23XG-XXX



3. Electrical Specifications

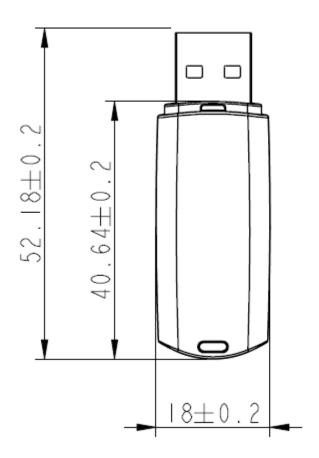
Caution: Absolute Maximum Stress Ratings – Applied conditions greater than those listed under "Absolute Maximum Stress Ratings" may cause permanent damage to the device. This is a stress rating only and functional operation of the device at these conditions or conditions greater than those defined in the operational sections of this data sheet is not implied. Exposure to absolute maximum stress rating conditions may affect device reliability.

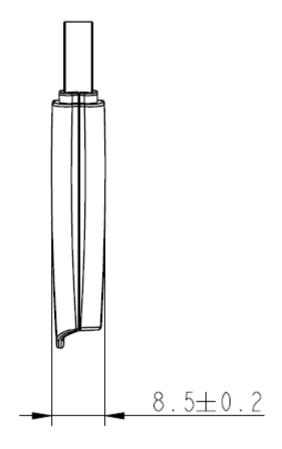
Table 3-1 Absolute Stress Rating

Parameters	Conditions
Ambient temperature	0°C to 70°C (Standard); -40°C to 85°C (Extended)
Storage temperature	-40 to 100°C
Required power supply	4.5-5.5V
Input power (VDD)	-0.3V (min.) to 5.5V (max.)
Voltage on any pin except VDD with respect to GND	-0.3V (min.) to VDD + 0.3V (max.)



4. Physical Dimensions

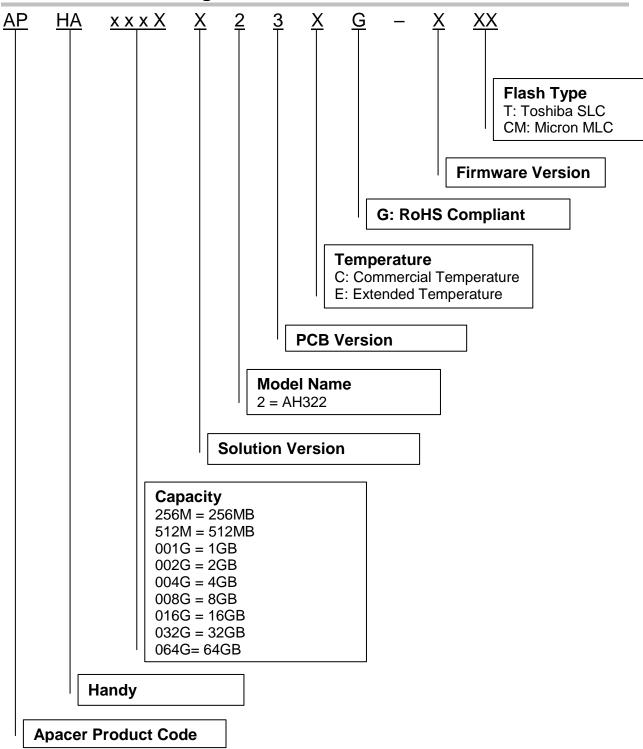






5. Product Ordering Information

5.1 Product Code Designations



USB Handy Flash Drive APHAxxxXX23XG-XXX



5.2 Valid Combinations

5.2.1 AH322 (SLC)

Capacity	Standard Temperature	Extended Temperature
256 MB	APHA256MR23CG-6T	APHA256MT23EG-6T
512 MB	APHA512MR23CG-6T	APHA512MT23EG-6T
1 GB	APHA001GR23CG-6T	APHA001GT23EG-6T
2 GB	APHA002GR23CG-6T	APHA002GT23EG-6T
4 GB	APHA004GR23CG-6T	APHA004GT23EG-6T
8 GB	APHA008GR23CG-6T	APHA008GT23EG-6T
16 GB	APHA016GR23CG-6T	APHA016GT23EG-6T
32 GB	APHA032GR23CG-6T	APHA032GT23EG-6T

5.2.2 AH322 (MLC)

Capacity Standard Temperature		Extended Temperature
4 GB	APHA004GR23CG-2CM	APHA004GT23EG-2CM
8 GB	APHA008GR23CG-2CM	APHA008GT23EG-2CM
16 GB	APHA016GR23CG-2CM	APHA016GT23EG-2CM
32 GB	APHA032GR23CG-2CM	APHA032GT23EG-2CM
64 GB	APHA064GR23CG-2CM	APHA064GT23EG-2CM



Revision History

Revision	Description	Date
1.0	Official Release	August 11 th , 2011
1.1	Updated Product Ordering Information	June 20 th , 2012
1.2	Updated Product Ordering Information - contents relating to extended temperature are removed	July 2 nd , 2012
1.3	Updated read/write performance due to change in NAND flash use Updated addresses of Taiwan headquarter and the office in India	August 6 th , 2013
1.4	Added performance tables	June 4 th , 2014
1.5	Added SLC extended temperature to the product line up	October 17 th , 2014
1.6	Updated Product Ordering Information	November 17 th , 2014
1.7	Updated Product Ordering Information	February 17 th , 2015
1.8	Added storage temperature	November 11 th , 2015
1.9	Added 64GB support	November 26 th , 2015
2.0	 Revised mechanical specifications Added non-removable setting and OS support on Features page Added block diagram Added shock and vibration specifications Revised product ordering information 	June 7 th , 2016
2.1	Added SLC&MLC to file name	October 3 rd , 2016
2.2	Revised storage temperature	December 13 th , 2016
2.3	- Updated MTBF hours for MLC and shock specifications - Updated product ordering information	February 16 th , 2017
2.4	- Updated mechanical specifications - Added S.M.A.R.T to Flash Management and LED Indicators for Drive Behavior on Features page - Added 1.4 S.M.A.R.T. - Updated product ordering information for SLC except 128MB	March 20 th , 2017
2.5	Removed 128GB support Updated ECC description on Features page Removed flash types including Samsung SLC and Micron SLC from product code designations	March 23 rd , 2017



Global Presence

Taiwan (Headquarters) Apacer Technology Inc.

Apacer Technology Inc.

1F., No.32, Zhongcheng Rd., Tucheng Dist.,

New Taipei City 236, Taiwan R.O.C.

Tel: 886-2-2267-8000 Fax: 886-2-2267-2261 amtsales@apacer.com

U.S.A. Apacer Memory America, Inc.

46732 Lakeview Blvd., Fremont, CA 94538

Tel: 1-408-518-8699 Fax: 1-510-249-9551 sa@apacerus.com

Japan Apacer Technology Corp.

5F, Matsura Bldg., Shiba, Minato-Ku

Tokyo, 105-0014, Japan Tel: 81-3-5419-2668 Fax: 81-3-5419-0018 jpservices@apacer.com

Europe Apacer Technology B.V.

Science Park Eindhoven 5051 5692 EB Son,

The Netherlands
Tel: 31-40-267-0000
Fax: 31-40-290-0686
sales@apacer.nl

China Apacer Electronic (Shanghai) Co., Ltd

Room D, 22/FL, No.2, Lane 600, JieyunPlaza,

Tianshan RD, Shanghai, 200051, China

Tel: 86-21-6228-9939 Fax: 86-21-6228-9936 sales@apacer.com.cn

India Apacer Technologies Pvt Ltd.

Apacer Technologies Pvt Ltd, Unit No.201, "Brigade Corner", 7th Block Jayanagar,

Yediyur Circle, Bangalore - 560082, India

Tel: 91-80-4152-9061 Fax: 91-80-4170-0215 sales_india@apacer.com